# **Verderflex**

# Rollit 35 Hygienic



#### **Description**

The Verderflex Rollit 35 is the hygienic version of the Rollit series of liquid-lubrication-free hose pumps, designed for applications in the biotechnology, chemical, food, pharma and many other industries.

### Features and benefits

- → Self priming and dry running capability
- Excellent solids handling i.e. ideal for abrasive media
- → Gentle pumping of sensitive media
- No seal or valves
- → Pumping of viscous and aggressive media
- FDA CFR21 and EC/1935, optional ATEX

#### **Technical data**

Max. flow rate	3816 l/hr
Max. pump speed	165 RPM
Max. discharge pressure	2 bar
Max. suction lift	7 mWc

Max. motor power	1.5 kW
Max. temperature of medium	80°C *
Hose ID	30 mm
Weight (including motor)	82 kg

#### **Materials**

Description	Materials	Paint detail
Pump housing	Aluminium Alloy	RAL 6018 (green) / RAL 7021 (black grey)
Rotor	Aluminium Alloy	
Roller	3 rollers PTFE with 25% Carbon	
Base Plate	Carbon Steel (option: Stainless Steel)	RAL 7021 (black grey)
Connector	Polypropylene hose tail Options: 316 Stainless Steel hose tail, 316 Stainless Steel BSP threaded, 316 Stainess Steel NPT threaded, 316 Stainess Steel BSPT BSP tapered thread, screw on 316 Stainless Steel ANSI 150lb flange, screw on DIN PN16 Stainless Steel flange and Camlock flexible connector hose adaptor	
Special order options	Tri Clamp, DIN 11851	
Hose options	Verderprene according to FDA CFR21 & EC/1935	

### **Options and accessories**

- → Special drive design depending on customers demands
- → Mechanical or electronic adjustment of speed and flow
- → Quick-coupling systems, flanges, hygienic fittings
- → Pulsation dampers
- → Hose monitor
- → Mobile mounting available
- → Special paint finishes
- → Pump control systems
- Dosing systems

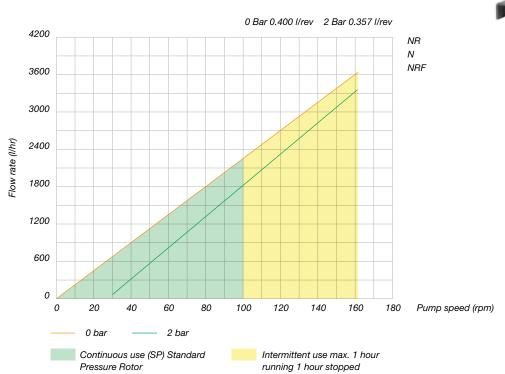


<sup>\* 80°</sup>C continuous use, 95°C intermittent

# Rollit 35 Hygienic

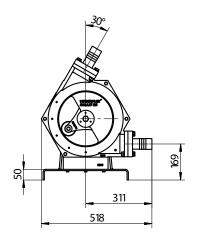
**Verderflex** 

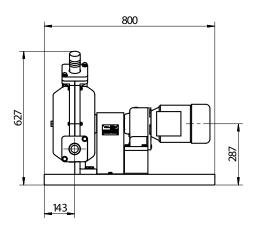


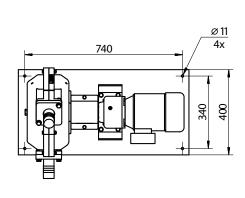


Flows are typical and were measured with water at 20°C with no suction lift or discharge pressure. Actual flows will vary according to suction conditions, discharge pressure and normal component production tolerances.

### **Dimensions**







All dimensions are in mm. All dimensions and weights are for guidance only.



Find your local supplier at www.verderflex.com

For construction, installation and floor mounting drawings please contact your local authorised Verderflex® distributor.

